

## Borosil Limited

CIN: L3610(MH2010PLC292722 Registered & Corporate Office:

1101, Crescento, G-Block, Opp. MCA Club, Bandra Kurla Complex,

Bandra (E), Mimbai - 400 051, India.

T +91 22 6740 6300

F +91 22 6740 6514 E barasil@barasil.com

W www.borosl.com

August 9, 2022

#### **BSE Limited**

Phiroze Jeejeebhoy Towers, Dalal Street.

Mumbai - 400 001

Scrip Code: 543212

#### National Stock Exchange of India Limited

Exchange Plaza, C-1, Block - G,

Bandra Kurla Complex,

Bandra (East), Mumbai - 400 051

Symbol: BOROLTD

Dear Sirs,

#### Sub: Intimation of Analysts/ Institutional Investors Conference Call and

**Investor Presentation** 

Pursuant to Regulation 30 of the Securities and Exchange Board of India (Listing Obligations and Disclosure Requirements) Regulations, 2015, please note that the Company, as part of its investors engagement activities is planning to have a conference call with the Institutional Investors and Analysts, today i.e. Tuesday, August 9, 2022 at 4.00 p.m. (IST), to discuss its performance for the guarter ended June 30, 2022.

Please find attached the following:

- a) Invitation for the Investors Conference Call; and
- b) Presentation on the performance of the Company for the quarter ended June 30, 2022.

These are also being uploaded on the Company's website at www.borosil.com.

Mumbal

You are requested to take the same on records.

Thanking you.

For Borosil Limited

Anshu Agarwal

Company Secretary & Compliance Officer

FCS - 9921

Encl: As above



## **BOROSIL®**

#### **Q1FY23** Results Conference Call

We co-ordially invite you for a call with the management of Borosil Ltd to discuss its performance for the quarter ended 30<sup>th</sup> June 2022.

Con Call date: Tuesday, 9th August 2022, at 04:00 PM IST

#### Represented by:

Mr. Shreevar Kheruka - Managing Director & CEO

Mr. Rajesh Kumar Chaudhary - Whole Time Director

Mr. Anand Sultania - Chief Financial Officer

Mr. Swadhin Padia - General Manager - Accounts

#### Dial In Details:

Conference Dial-In:		
Universal DialIn	Primary access number: +91 22 6280 1326 Secondary access number: +91 22 7115 8227	
	Hong Kong: 800964448	
Toll Free Number	<b>Singapore:</b> 8001012045	
	UK: 08081011573	
	USA: 18667462133	
	Hong Kong: +852 30186877	
International Toll Number	Singapore: +65 31575746	
	UK: +44 2034785524	
	USA: +1 3233868721	

#### **Diamond Pass registration link:**

https://services.choruscall.in/DiamondPassRegistration/register?confirmationNumber=1627170&linkSecurityString=771805d5e

For further information please contact:

#### **Praveen Sahay**

Edelweiss Broking Ltd. Tel.: +91 (22) 6187 9611

E-mail: praveen.sahay@edelweissfin.com

**Edelweiss Wealth Research** 



## **Borosil Limited**

**Investor Presentation Q1FY23** 

# BOROSIL®









## Safe Harbour Statement

"This investor presentation has been prepared by Borosil Limited ("Borosil" or "Company") on a strictly confidential basis. Certain statements in this presentation may be 'forward looking statements' within the meaning of applicable laws and regulations. These forward looking statements reflect our intentions, plans, expectations, assumptions, and beliefs about future events and are subject to risks, uncertainties and other factors, many of which are outside our control. These forward looking statements involve a number of risks, uncertainties and other factors that could cause actual results to differ materially from those suggested by the forward looking statements. Important developments that could affect the company's operations include change in the industry structure, significant changes in political and economic environment in India and overseas, tax laws, import duties, litigation and labour relations. No representation or warranty, express or implied is made as to, and no reliance should be placed on, the fairness, accuracy, completeness or correctness of such information or opinions contained herein. The information contained in this presentation is only current as of its date. The company will not be in any way responsible for any action taken based on such statements and undertakes no obligation to publicly update these forward looking statements to reflect subsequent events or circumstances. this presentation cannot be copied and disseminated in any manner. No person is authorized to give any information or to make any representation not contained in and not consistent with this presentation and, if given or made, such information or representation must not be relied upon as having been authorized by or on behalf of Borosil. This should not be construed as an offer to sell or the solicitation of an offer to buy any securities or fresh issuance of any securities of the company"





Brand with a 50+ year legacy



Enjoys strong consumer equity in serving-ware, kitchen appliances and storage



National leader in laboratory glassware



### To be the most customer-centric company in India



Offer products that perform beautifully



Develop innovative products to meet evolving customer needs



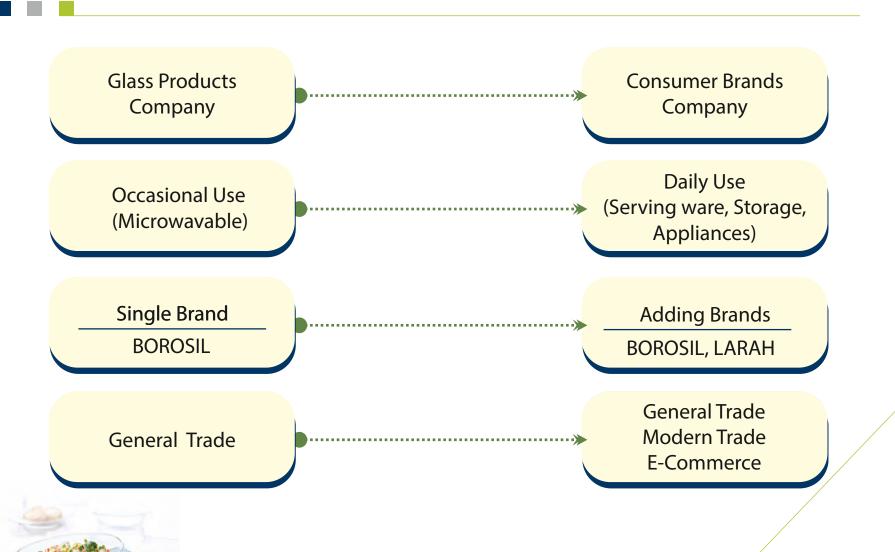
Be a dependable partner that creates value for customers



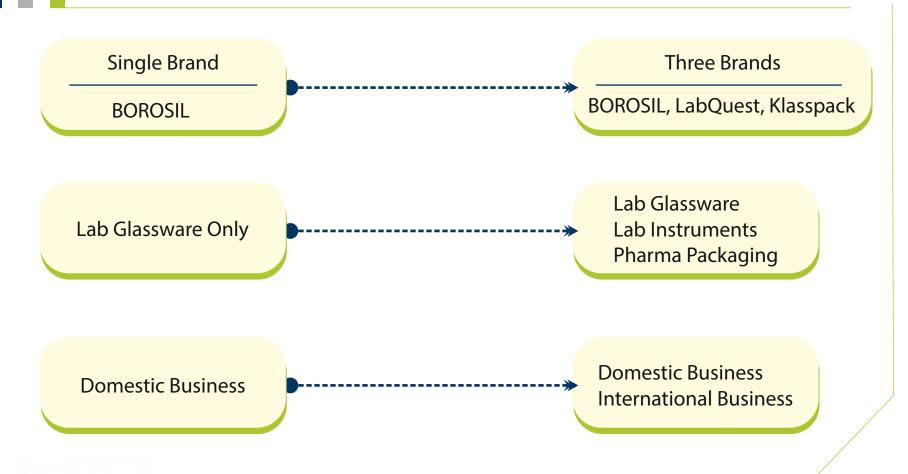
Nurture long-term relationships with all stakeholders



## Re-Imagining Consumer Products Division



## Re-Imagining Scientific Products Division

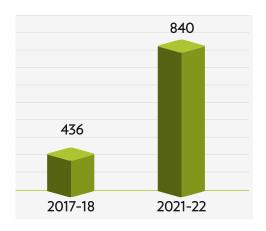




## **Journey Over Last 5 Years**

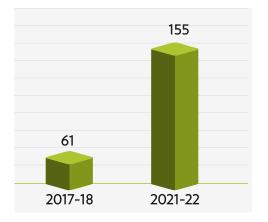
SALES

**CAGR: 18%** 





CAGR : 26%



## **BOROSIL®**

## Financial Overview Q1 FY23 (consolidated)

			INR Crore
	Q1 FY22	Q1 FY23	Growth %
Net Sales	137.88	216.23	56.8%
EBITDA	19.42	34.24	76.3%
EBITDA (Before exceptional items)	25.45	29.16	14.6%
EBITDA (%)	18.5%	13.5%	
EBIT (Before exceptional items)	16.97	21.15	24.7%
PBT	10.70	26.09	143.8%
PAT	(1.90)	19.41	1121.9%
Net Cash (Period end)	245.6	164.5	





## Financial Overview Q1 FY23 Consumerware Division

			INR Crore
	Q1 FY22	Q1 FY23	Growth %
Net Sales	83.73	148.73	77.6%
EBITDA	7.99	21.74	172.1%
EBITDA (Before exceptional items)	11.00	18.82	71.0%
EBITDA (%)	13.1%	12.7%	
EBIT (Before exceptional items)	5.43	13.36	146.2%
РВТ	2.29	16.20	606.4%





## Category wise sales (Consumerware)

INR Crore

Category	Q 1 FY22	Q 1 FY23	Growth %
Glassware	22.39	40.67	81.6%
Non Glassware	28.95	59.49	105.5%
Opalware	32.40	48.57	49.9%
<b>Total Consumerware</b>	83.73	148.73	77.6%





## Financial Overview Q1 FY23 Scientific Division (Consolidated)

			INR Crore
	Q1 FY22	Q1 FY23	Growth %
Net Sales	54.15	67.50	24.7%
EBITDA	6.98	12.43	78.0%
EBITDA (Before exceptional items)	10.00	10.27	2.7%
EBITDA (%)	18.5%	15.2%	
EBIT (Before exceptional items)	7.09	7.72	8.9%
PBT	3.96	9.82	148.2%



## **BOROSIL®**

## Category wise sales (Scientific)

INR Crore

Category	Q 1 FY22	Q 1 FY23	Growth %
Laboratory Glassware	27.97	41.46	48.2%
Lab Instrumentation	4.45	5.36	20.7%
Pharma Packaging	21.74	20.68	(4.9)%
Total Scientific	54.15	67.50	24.7%



## **ROCE** (Consolidated)

	INR Crore
	Q1FY 23
Shareholders' Funds	804.15
Less : Intangible Assets (Goodwill)	(67.67)
Tangible Net Worth	736.48
Add: Defferred Tax Liability	18.96
Add: Total Debt	16.66
Capital Employed	772.10
Less: Investments	(177.84)
Operating Capital Employed	594.26
PBT (Before Exceptional Items)	21.01
Less: Income from Investments	(0.08)
Add: Finance Cost	0.14
EBIT (Before Investment Income)	21.08
Operational ROCE (Annualized)	14.2%

Note: Capital employed = Tangible Net Worth + Total Debt + Deferred Tax Liability

## Rationale for Restructuring



Both businesses already run as separate profit centers with largely differentiated teams



Both businesses have different capital and operating requirements



Different organic and inorganic growth potential and capital raising requirements



Each business has a different investor profile



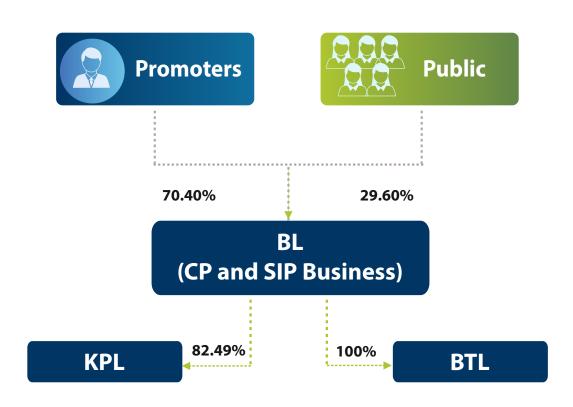
Few functions may remain under common services eg. legal, secretarial, and HR



## **Restructuring Process**

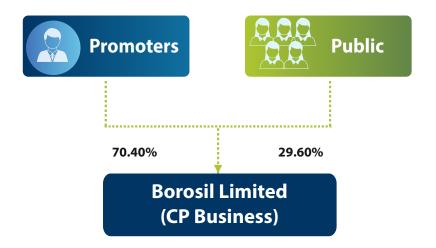
Steps for making effective composite scheme for arrangement  Activity	Expected Timeline
Board approval of the companies involved in the Scheme	Completed
Submission of Scheme along with supporting documents to BSE & NSE	Completed
BSE & NSE shall issue a Observation Letter / NOC after incorporating comments of SEBI	Completed
File company applications along with the Scheme to NCLT	September 2022
NCLT to pass order for holding / dispensing with the meetings of equity shareholders / creditors of the companies	September 2022
Meetings of shareholders / creditors to be held for seeking their approval to the Scheme	November 2022
Companies to send the scheme to be sent to RD, RoC, OL, Income Tax authorities, inviting their objections if any	November2022
Final hearing of petition and approval of NCLT	January 2023
File certified copy of NCLT Order with RoC to make the scheme effective	January 2023
Stock Exchanges to issue listing and trading approval for equity shares of Borosil Scientific Limited	March 2023

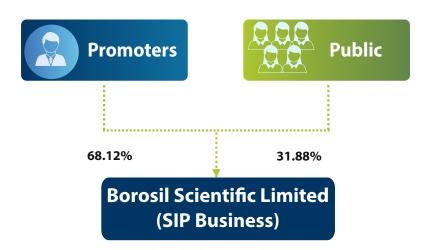
## **Current Holding Structure**



- Borosil Limited ('BL' or 'Demerged Company') (listed on BSE and NSE).
- Klass Pack Limited ('KPL' or Resulting Company / Transferee Company') is a 82.49% subsidiary of BL.
- Borosil Technologies Limited ('BTL' or 'Transferor Company') is a 100% subsidiary of BL.

## **Resultant Holding Structure**






- It is proposed to demerge SIP business of BL into KPL and in consideration KPL will issue equity shares to the shareholders of BL and shall get listed on BSE and NSE.
- The present investment of BL i.e. 82.49% in KPL will be cancelled.
- As a part of the scheme BTL will get merged with KPL.
- KPL will be renamed as Borosil Scientific Limited and will carry on all the scientific and industrial products business. (i.e. its present business + SIP division of BL + BTL business)

## **BOROSIL®**

## **Consumer Products Division**





## Borosil Range - Storage, Cooking, and Serving Needs of a Modern Kitchen

Expanding from being synonymous with microwavable glass to storage, serving-ware, and domestic appliances











- Contemporary
- Everyday Use
- Performs Beautifully
- Ally to the progressive homemaker



## Market Opportunity - Consumer Products

Category	Market Size - Branded (Crs.)	Market Grov
Glass Microwavables	230	10%
Tumblers	520	10%
Storage	700	15% to 20
Insulated Bottle Range	1100	10%
Opalware	900	15% to 20
Tea / Coffee	400 (Incl ceramicware)	15%
Domestic Appliances	9000	10%



- Estimated market share of microwavables is 60%
- Tumblers universe consists of Borosilicate glass & Soda Lime glass, Borosil primarily markets Borosilicate Glassess.
- Opportunity to convert from plastic to glass in opalware & storage

Note: Market size, growth & share are internal estimates

### **Consumer Products Division Growth Theme**



#### Made in India

- Enhance/ build manufacturing capacity for Opal Glass and Borosilicate Glass



New product development



To promote Borosil glassware for daily use



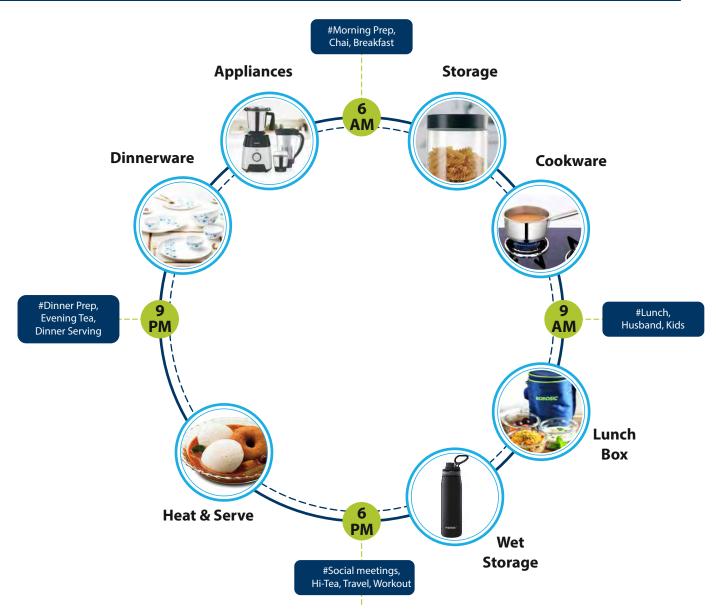
To make glassware affordable for mass consumers





## **Borosil Consumer Profile:**

- Progressive Homemaker
- SEC A1-A2
- · Urban Metro, Mini Metros, A & B Cities
- Age Group: 25-45



### Some Key Large Format Store - Trade Partners

























### Some Key Institutional Customers





























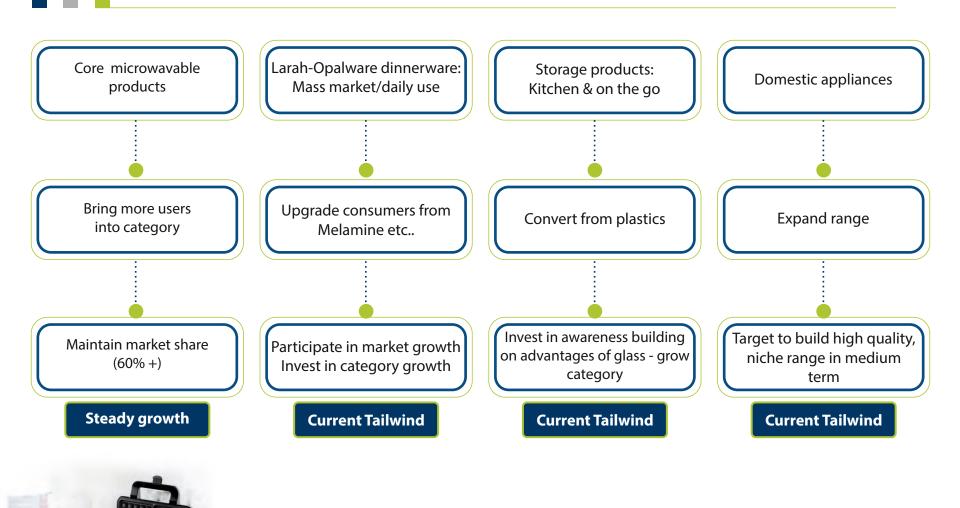








### **Consumer Products Portfolio - Growth Pillars**



### Larah Opalware - Category Gaining Salience

#### #2 player in approx. INR 900 cr category

- Gained share

#### Focus on market expansion

- Healthier, economic and aesthetic alternative to melamine or steel
- Microwavable, light, break-resistant, non-porous, stain proof, bone ash free

#### Adoption being led by

- Urbanization and nuclearization of families
- Increase in entertaining guests at home

#### **Capacity expansion**

- Enhance furnace capacity to 84 TPD
- Increase pressware and spinning ware capacity
- Target Implementation by Q3 FY23







## Storage Range - Thoughtful Products Creating A New Pillar of Growth



#### Indian kitchen storage dominated by plastic and steel

- Very low penetration of glass storage

#### Awareness of glass as a superior option on the rise

- No health hazard as in some type of plastic
- Transparent as against opaque steel & plastic getting stained and translucent over time
- Looks as good as new for extended period of time
- Good design ensures stack-ability & space optimization

High grade steel design for on-the-go products like flasks & hot food cases an opportunity

### **Domestic Appliances - New Engine of Growth**



- Large market with growth accelerated post Covid

- Opportunity to create a high quality mass premium range leveraging the Borosil brand

- Commenced without investments in manufacturing assets

- Expanding range of product offerings

- Increase Made in India portfolio and reduce dependence of China supply chain

### Consumer Products - Medium-Term Thrust Areas



#### **Achieve revenue CAGR of more than 20%**

- Increase penetration of glass storage and Opalware
- Introduce high-quality & innovative To-Go storage products
- Gain share in premium niche domestic appliances
- Accelerate growth in E-commerce



#### **Become brand of consumer choice**

- Maintain investments in brand building
- Introduce new and improved range of products
- Benchmark online consumer experience with best-in-class



#### **Improve EBITDA margins**

- Improve logistics cost
- Rationalise packaging costs
- Control fixed overheads



#### **Optimise capital employed**

- Better estimation of channel inventories
- Increase share of domestic sourcing
- Digital Transformation Initiatives













### **Laboratory** Glassware

- Volumetric flasks
- Burettes
- Pipettes
- Liquid handling systems



### Lab Instrumentation

- Magnetic Stirrer
- Block Digester
- Multi-Tube Vortexer



### Pharma **Packaging**

- Glass Vials
- Glass Ampoules



## **Market Opportunity - Scientific Products**

	Lab Glassware India	Lab Glassware Exports	Lab Instrumentation	Pharma Packaging (Vials & Ampoules)
Market size (INR Cr.)	250	4000	570	1175
Estimated market growth	~8-10%	~2-3%	~8-10%	~10-12%
Customers	Pharma R&D & QC, Government Labs, Food and Soil testing, Educational institutes	Pharma R&D, QC	Pharma R&D & QC, Government Labs, Food and Soil testing, Educational institutes	Pharma companies
Brand	Borosil	Borosil	LabQuest by Borosil	Klasspack

Note: Market size, growth & share are internal estimates





### **Scientific Products Division Growth Theme**



#### Made in India

- Build manufacturing capacity for raw material - tubing production



New product development



Substantially enhance capacity for ampoules and vials production











RANBAXY



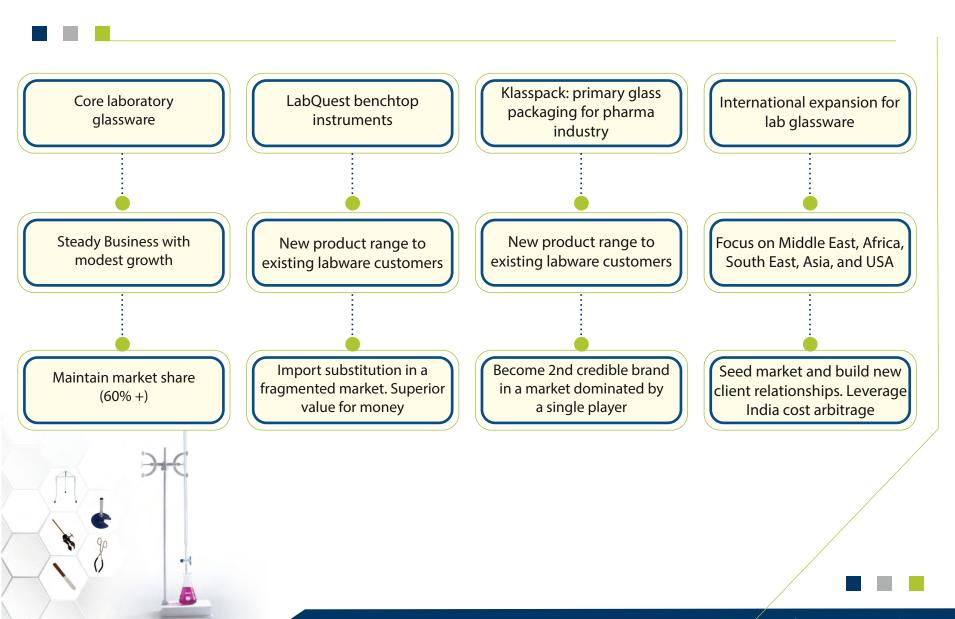








### Scientific Products Portfolio - Growth Pillars



### Scientific Products: Medium-Term Thrust Areas



#### Achieve revenue CAGR of ~15%

- Maintain dominant share in pharma lab glassware
- Build export market in Lab Glassware & pharma packaging
- Drive import substitution in Lab Instrumentation increase product range
- Add new customers & products in vials & ampoules



#### **Maintain EBITDA margins**

- Manage changing portfolio composition



#### **Cash Flow Efficiency**

- Manage receivables
- Manage inventories with scale



### Scientific Products - Laboratory Glassware



#### Meeting wide product range need of customer

- Single supplier convenient for laboratory for multiple critical yet low priced SKUs
- Not easily replicable by competition
- Reliable supplier for right quality at competitive cost
- -Expansion into customized lab glassware, bottles & analytical vials



#### **Quick on-time delivery of SKU range**

- Investment in inventory, 5 warehouses & pan-India network of 150 dealers
- Well managed inventory more than offsets loss of sale
- Unmatched Service 96% same-day delivery



#### **Products meet international quality benchmarks**

- Introducing new products to service emerging needs of quality and testing laboratories



#### **Strong Customer Relationships**

- Low propensity of customer to switch
- Business Partner through knowledge sharing and customization for specialized products



### **Scientific Products - Lab Instrumentation**



Portfolio of Lab Essentials, Nutrition & Environment, Life Sciences, analytical Chemistry



Leverage existing reach among pharma customers with new products in their existing workflow



Build technological advantage through Borosil Technologies with focus on Nutrition, Environment & Process Sciences



Grow distribution network



**Enhance After Sales Service capabilities** 





### Klasspack: Primary Packaging for Pharma



### Our understanding of ESG

ESG for us is about how we create profits. It is outcome driven and not just good intentions.



### Borosil Limited is on a transformational journey to address key ESG opportunities and create long term value for our customers.

Our strategic ESG priorities

- Aim to achieve Carbon neutral operations

- Explore waste management opportunities



- - **Green planet**

- Achieve a zero-accident workplace

- Create a positive water balance

- Transition to low carbon energy

- Become an equal opportunity employer
- Integrate suppliers as business partners
- Building resilient communities
- Empowering customers



Social equity

- Focusing on highest ethical standards
- Creating a risk management framework
- Creating a strong IT infrastructure



Robust governance

Our actions in FY22

- Plans to undertake **GHG monitoring and** inventorization to track emissions
- Using recyclable corrugated packaging and limit use of thermocol packaging
- Exploring on-site solar capabilities and renewable energy procurement
- Achieved zero fatality year on year
- Launch an equal opportunity policy by FY2023
- Company wide strategic supply chain management program to be launched
- Multiple community development programs launched on need basis
- Highly **customer focused** operations with special grievance redressal department for customers
- A group wide code of conduct applicable to all employees and leadership. Plans in place to launch mandatory training
- ESG risks are incorporated in the risk management framework
- A group-wide program on evaluation of IT risks

BL aims to disclose quantifiable targets in short to medium term and transparently report performance against the targets.



Pradeep Kumar Kheruka Chairman



Shreevar Kheruka Vice Chairman & M.D & CEO



Rajesh Kumar Chaudhary **Whole Time Director** 



Anupa Rajeev Sahney **Independent Director** 



Kewal Kundanlal Handa **Independent Director** 



Kanwar Bir Singh Anand **Independent Director** 

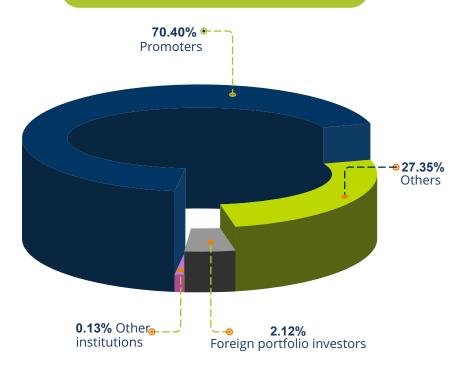


Naveen Kumar Kshatriya **Independent Director** 



### No. of Shares issued of Re. 1 each: 11,42,21,107

## Share holding pattern



**Bloomberg Ticker:** 1369812 D:IN **NSE Ticker: BOROLTD BSE Ticker:** 543212 **Market Capitalization** INR 3113 Cr as on - 30 Jun 2022:





### Company's Address

**Borosil Limited** 1101, Crescenzo, G - Block, Opposite MCA Club, Bandra Kurla Complex, Bandra (East), Mumbai - 400 051, India.



#### Company's Website www.borosil.com www.myborosil.com



### **Investor Relations**

Anand Sultania, Chief Financial Officer (anand.sultania@borosil.com)

## **BOROSIL®**

# Thank You

