
General information about company	
Scrip code	543212
NSE Symbol	BOROLTD
MSEI Symbol	NOTLISTED
ISIN	INE02PY01013
Name of the company	Borosil Limited
Whether company is SME	No
Class of Security	Equity Shares
Type of report	Quarterly
Quarter Ended / Half year ended/Date of Report (For Prelisting / Allotment)	31-03-2021
Date of allotment / extinguishment (in case Capital Restructuring selected) / Listing Date	
Shareholding pattern filed under	Regulation 31 (1) (b)
Whether the listed entity is Public Sector Undertaking (PSU)?	No



	Declara	tion			
Sr. No.	Particular	Yes/No	Promoter and Promoter Group	Public shareholder	Non Promote Non Public
1	Whether the Listed Entity has issued any partly paid up shares?	No	No	No	No
2	Whether the Listed Entity has issued any Convertible Securities ?	No	No	No	No
3	Whether the Listed Entity has issued any Warrants ?	No	No	No	No
4	Whether the Listed Entity has any shares against which depository receipts are issued?	No	No	No	No
5	Whether the Listed Entity has any shares in locked-in?	No	No	No	No
6	Whether any shares held by promoters are pledge or otherwise encumbered?	No	No		•
7	Whether company has equity shares with differential voting rights?	No	No	No	No
8	Whether the listed entity has any significant beneficial owner?	Yes			



		Tał	ole I - Sun	nmary	Statemen	t holding o	of specified se	ecurities				
	Category of shareholder (II)	Nos. Of	No. of	No. Of Partly paid-	No. Of shares	Total nos.	Shareholding as a % of total no. of shares	Number of Voting Rights held in each class of securities (IX)				
Category (I)		shareholders (III)	fully paid up equity	up equity	underlying Depository	shares held (VII) =	(calculated as per SCRR,	No of Votin	g (XIV) Rights	Total as	
		(111)	shares held (IV)	shares held (V)	Receipts (VI)	(IV)+(V)+ (VI)	1957) (VIII) As a % of (A+B+C2)	Class eg: X	Class eg:y	Total	a % of (A+B+C)	
(A)	Promoter & Promoter Group	11	80410776			80410776	70.46	80410776		80410776	70.46	
(B)	Public	63543	33708691			33708691	29.54	33708691		33708691	29.54	
(C)	Non Promoter- Non Public											
(C1)	Shares underlying DRs											
(C2)	Shares held by Employee Trusts											
	Total	63554	114119467			114119467	100	114119467		114119467	100	

		Tabl	le I - Sumn	nary Statemen	t holding of specified	secu	rities			
Category (I)	Category of shareholder (II)	No. Of Shares Underlying Outstanding convertible securities (X)	No. of Shares Underlying	No. Of Shares Underlying Outstanding convertible securities and No. Of Warrants (Xi) (a)	Shareholding , as a % assuming full conversion of convertible securities (as a percentage of diluted	Number of Locked in shares (XII)		Number of Shares pledged or otherwise encumbered (XIII)		Number of equity shares held in
			Outstanding Warrants (Xi)		share capital) (XI)= (VII)+(X) As a % of (A+B+C2)	No. (a)	As a % of total Shares held (b)	No. (a)	As a % of total Shares held (b)	dematerialized form (XIV)
(A)	Promoter & Promoter Group				70.46					80410776
(B)	Public				29.54					30407877
(C)	Non Promoter- Non Public									
(C1)	Shares underlying DRs									
(C2)	Shares held by Employee Trusts									
	Total				100					110818653

	Category & Name of the Shareholders (I)	Nos. Of shareholders (III)	No. of fully paid up equity shares held (IV)	No. Of	No. Of shares underlying Depository Receipts (VI)		Shareholding as a % of	Number of Voting Rights held in each class of securities (IX)				
Sr.				Partly paid- up		Total nos. shares held (VII) = (IV)+(V)+ (VI)	total no. of shares (calculated	No of Votin) Rights	Total as a		
				equity shares held (V)			as per SCRR, 1957) (VIII) As a % of (A+B+C2)	Class eg: X	Class eg:y	Total	% of Total Voting rights	
A	Table II - Stateme	nt showing sha	areholding pa	ttern of	the Promoter	and Promote	r Group	1				
(1)	Indian											
(a)	Individuals/Hindu undivided Family	5	61887412			61887412	54.23	61887412		61887412	54.23	
(d)	Any Other (specify)	6	18523364			18523364	16.23	18523364		18523364	16.23	
Sub-Total (A)(1)		11	80410776			80410776	70.46	80410776		80410776	70.46	
(2)	Foreign											
Total Shareholding of Promoter and Promoter Group (A)= (A)(1)+(A) (2)		11	80410776			80410776	70.46	80410776		80410776	70.46	
В	Table III - Statem	ent showing sh	nareholding pa	attern of	the Public sl	nareholder						
(1)	Institutions											
(a)	Mutual Funds	4	157484			157484	0.14	157484		157484	0.14	
(c)	Alternate Investment Funds	2	113121			113121	0.1	113121		113121	0.1	
(e)	Foreign Portfolio Investors	15	2359723			2359723	2.07	2359723		2359723	2.07	
(f)	Financial Institutions/ Banks	7	37457			37457	0.03	37457		37457	0.03	
Sub-Total (B)(1)		28	2667785			2667785	2.34	2667785		2667785	2.34	
(3)	Non-institutions											

(a(i))	Individuals - i. Individual shareholders holding nominal share capital up to Rs. 2 lakhs.	61229	23040233		23040233	20.19	23040233	23040233	20.19
(a(ii))	Individuals - ii. Individual shareholders holding nominal share capital in excess of Rs. 2 lakhs.	3	1059851		1059851	0.93	1059851	1059851	0.93
(b)	NBFCs registered with RBI	2	1050		1050	0	1050	1050	0
(e)	Any Other (specify)	2281	6939772		6939772	6.08	6939772	6939772	6.08
Sub-Total (B)(3)		63515	31040906		31040906	27.2	31040906	31040906	27.2
Total Public Shareholding (B)=(B)(1)+ (B)(2)+(B) (3)		63543	33708691		33708691	29.54	33708691	33708691	29.54
С	Table IV - Statem	ent showing sh	nareholding patte	ern of the Non Pro	moter- Non F	ublic sharehold	ler		-
Total (A+B+C2)		63554	114119467		114119467	100	114119467	114119467	100
Total (A+B+C)		63554	114119467		114119467	100	114119467	114119467	100

20.19
0.93
0
6.08
27.2
29.54
100
100

	No. Of Shares	No. of Shares	No. Of Shares Underlying Outstanding	Shareholding, as a % assuming full conversion of convertible securities (Number of Locked in shares (XII)		Number of Shares pledged or otherwise encumbered (XIII)		Number of equity shares	
Sr.	Underlying Outstanding convertible securities (X)	Underlying convertible Outstanding securities and Warrants No. Of (Xi) Warrants (Xi) (a)		as a percentage of diluted share capital) (XI)= (VII)+(X) As a % of (A+B+C2)		As a % of total Shares held (b)	No. (a)	As a % of total Shares held (b)	held in dematerialized form (XIV)	
A	Table II - Sta	tement showin	g shareholding pa	ttern of the Promoter and Pro	omote	r Group				
(1)	Indian									
(a)				54.23					61887412	
(d)				16.23					18523364	
Sub-Total (A) (1)				70.46					80410776	
(2)	Foreign								-	
Total Shareholding of Promoter and Promoter Group $(A)=$ (A)(1)+(A)(2)				70.46					80410776	
В	Table III - Sta	atement showi	ng shareholding pa	attern of the Public sharehold	er			1	1	
(1)	Institutions									
(a)				0.14					153484	
(c)				0.1					113121	
(e)				2.07					2359723	
(f)				0.03					4457	
Sub-Total (B) (1)				2.34					2630785	
(3)	Non-institution	ns								
(a(i))				20.19					19878919	
(a(ii))				0.93					1059851	
(b)				0					1050	
(e)				6.08					6837272	

Sub-Total (B) (3)				27.2					27777092		
Total Public Shareholding (B)=(B)(1)+ (B)(2)+(B)(3)				29.54					30407877		
С	Table IV - Sta	Cable IV - Statement showing shareholding pattern of the Non Promoter- Non Public shareholder									
Total (A+B+C2)				100					110818653		
Total (A+B+C)				100					110818653		
Disclosure of n	of notes on shareholding pattern										

		Text Block
Т	extual Information()	1. Disclosures are as per BENI 1 earlier received in accordance with requirements of Companies (Significant Beneficial Owners) Rules, 2018. 2. Details shown in column "holding/exercise of right of th SBO in the reporting company, whether direct or indirect" shows indirect holding of SBOs. For direct holding of SBOs, please refer Table II of shareholding pattern. 3.February 08, 2019 is date on which Companies (Significant Beneficial Owners) Amendment Rules, 2019 came into effect.

the


			ividuals/Hindu un			
Searial No.	1	2	3	4	5	
Name of the Shareholders (I)	KIRAN KHERUKA	REKHA KHERUKA	BAJRANG LAL KHERUKA	SHREEVAR KHERUKA	PRADEEP KUMAR KHERUKA	Click here go back
PAN (II)						Total
No. of fully paid up equity shares held (IV)	16402366	16431587	13868050	1951747	13233662	61887412
No. Of Partly paid- up equity shares held (V)						
No. Of shares underlying Depository Receipts (VI)						
Total nos. shares held (VII) = (IV)+ (V)+ (VI)	16402366	16431587	13868050	1951747	13233662	61887412
Shareholding as a % of total no. of shares (calculated as per SCRR, 1957) (VIII) As a % of (A+B+C2)	14.37	14.4	12.15	1.71	11.6	54.23
Number of Voting	Rights held in ea	ach class of secur	rities (IX)			
Class eg:X	16402366	16431587	13868050	1951747	13233662	61887412
Class eg:y						
Total	16402366	16431587	13868050	1951747	13233662	61887412
Total as a % of Total Voting rights	14.37	14.4	12.15	1.71	11.6	54.23
No. Of Shares Underlying Outstanding convertible securities (X)						
No. of Shares Underlying Outstanding Warrants (Xi)						
No. Of Shares Underlying						




Outstanding convertible securities and No. Of Warrants (Xi) (a)						
Shareholding , as a % assuming full conversion of convertible securities (as a percentage of diluted share capital) (XI)= (VII)+(Xi)(a) As a % of (A+B+C2)	14.37	14.4	12.15	1.71	11.6	54.23
Number of Locked	in shares (XII)					
No. (a)						
As a % of total Shares held (b)						
Number of Shares	pledged or otherv	vise encumbered	(XIII)			
No. (a)						
As a % of total Shares held (b)						
Number of equity shares held in dematerialized form (XIV)	16402366	16431587	13868050	1951747	13233662	61887412
Reason for not prov	viding PAN					
Reason for not providing PAN						
Shareholder type	Promoter Group	Promoter Group	Promoter	Promoter	Promoter	



			Any Other	(specify)			
Searial No.	1	2	3	4	5	6	
Category	Bodies Corporate	Other	Other	Other	Other	Other	
Name of the Shareholders (I)Croton Trading Private LimitedGujarat Fus Glass LLP		Gujarat Fusion Glass LLP	Sonargaon Properties LLP	BOROSIL HOLDINGS LLP	SPARTAN TRADE HOLDINGS LLP	ASSOCIATED FABRICATORS	
PAN (II)							
No. of the Shareholders (I)	1	1	1	1	1	1	
No. of fully paid up equity shares held (IV)	13087339	3136404	18	918179	1147313	234111	
No. Of Partly paid- up equity shares held (V)							
No. Of shares underlying Depository Receipts (VI)							
Total nos. shares held (VII) = (IV)+ (V)+ (VI)	13087339	3136404	18	918179	1147313	234111	
Shareholding as a % of total no. of shares (calculated as per SCRR, 1957) (VIII) As a % of (A+B+C2)	11.47	2.75	0	0.8	1.01	0.21	
Number of Voting	Rights held in each c	class of securities	(IX)				
Class eg: X	13087339	3136404	18	918179	1147313	234111	
Class eg:y							
Total	13087339	3136404	18	918179	1147313	234111	
Total as a % of Total Voting rights	11.47	2.75	0	0.8	1.01	0.21	
No. Of Shares Underlying Outstanding convertible securities (X)							
No. of Shares Underlying							




Outstanding Warrants (Xi)						
No. Of Shares Underlying Outstanding convertible securities and No. Of Warrants (Xi) (a)						
Shareholding , as a % assuming full conversion of convertible securities (as a percentage of diluted share capital) (XI)= (VII)+(X) As a % of (A+B+C2)	11.47	2.75	0	0.8	1.01	0.21
Number of Locked	in shares (XII)					
No. (a)						
As a % of total Shares held (b)						
Number of Shares	pledged or otherwise	e encumbered (X	III)			
No. (a)						
As a % of total Shares held (b)						
Number of equity shares held in dematerialized form (XIV)	13087339	3136404	18	918179	1147313	234111
Reason for not prov	viding PAN					
Reason for not providing PAN						
Shareholder type	Promoter Group	Promoter Group	Promoter Group	Promoter Group	Promoter Group	Promoter Group



	Any Other (specify)
Searial No.	
Category	Click here to go back
Name of the Shareholders (I)	
PAN (II)	Total
No. of the Shareholders (I)	6
No. of fully paid up equity shares held (IV)	18523364
No. Of Partly paid- up equity shares held (V)	
No. Of shares underlying Depository Receipts (VI)	
Total nos. shares held (VII) = (IV)+ (V)+ (VI)	18523364
Shareholding as a % of total no. of shares (calculated as per SCRR, 1957) (VIII) As a % of (A+B+C2)	16.23
Number of Voting	Rights held in each class of securities (IX)
Class eg: X	18523364
Class eg:y	
Total	18523364
Total as a % of Total Voting rights	16.23
No. Of Shares Underlying Outstanding convertible securities (X)	
No. of Shares Underlying Outstanding	




Warrants (Xi)	
No. Of Shares Underlying Outstanding convertible securities and No. Of Warrants (Xi) (a)	
Shareholding , as a % assuming full conversion of convertible securities (as a percentage of diluted share capital) (XI)= (VII)+(X) As a % of (A+B+C2)	16.23
Number of Locked	in shares (XII)
No. (a)	
As a % of total Shares held (b)	
Number of Shares J	pledged or otherwise encumbered (XIII)
No. (a)	
As a % of total Shares held (b)	
Number of equity shares held in dematerialized form (XIV)	18523364
Reason for not prov	viding PAN
Reason for not providing PAN	
Shareholder type	



Foreign Portfolio Investors								
Searial No.	1							
Name of the Shareholders (I)	GOVERNMENT PENSION FUND GLOBAL	Click here to go back						
PAN (II)		Total						
No. of fully paid up equity shares held (IV)	1945034	1945034						
No. Of Partly paid- up equity shares held (V)								
No. Of shares underlying Depository Receipts (VI)								
Total nos. shares held (VII) = (IV)+ (V)+ (VI)	1945034	1945034						
Shareholding as a % of total no. of shares (calculated as per SCRR, 1957) (VIII) As a % of (A+B+C2)	1.7	1.7						
Number of Voting	Rights held in each class of securities (IX)							
Class eg: X	1945034	1945034						
Class eg:y								
Total	1945034	1945034						
Total as a % of Total Voting rights	1.7	1.7						
No. Of Shares Underlying Outstanding convertible securities (X)								
No. of Shares Underlying Outstanding Warrants (Xi)								
No. Of Shares Underlying Outstanding convertible								



securities and No. Of Warrants (Xi) (a)		
Shareholding , as a % assuming full conversion of convertible securities (as a percentage of diluted share capital) (XI)= (VII)+(X) As a % of (A+B+C2)	1.7	1.7
Number of Locked	in shares (XII)	
No. (a)		
As a % of total Shares held (b)		
Number of equity shares held in dematerialized form (XIV)	1945034	1945034
Reason for not prov	viding PAN	·
Reason for not providing PAN		




			An	y Other (specify)			
Searial No.	1	2	3	4	5	6	7
Category	Clearing Members	Trusts	Bodies Corporate	Non-Resident Indian (NRI)	Director or Director's Relatives	Foreign Nationals	LLP
Category / More than 1 percentage	Category	Category	Category	Category	Category	Category	Category
Name of the Shareholders (I)							
PAN (II)							
No. of the Shareholders (I)	136	2	287	682	2	3	18
No. of fully paid up equity shares held (IV)	170932	3231	1906194	791385	26500	29250	259982
No. Of Partly paid- up equity shares held (V)							
No. Of shares underlying Depository Receipts (VI)							
Total nos. shares held (VII) = (IV)+ (V)+ (VI)	170932	3231	1906194	791385	26500	29250	259982
Shareholding as a % of total no. of shares (calculated as per SCRR, 1957) (VIII) As a % of (A+B+C2)	0.15	0	1.67	0.69	0.02	0.03	0.23
Number of Voting	Rights held in ea	ch class of s	securities (IX)				
Class eg: X	170932	3231	1906194	791385	26500	29250	259982
Class eg:y							
Total	170932	3231	1906194	791385	26500	29250	259982
Total as a % of Total Voting rights	0.15	0	1.67	0.69	0.02	0.03	0.23
No. Of Shares Underlying Outstanding convertible securities (X)							

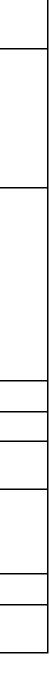
No. of Shares Underlying Outstanding Warrants (Xi)							
No. Of Shares Underlying Outstanding convertible securities and No. Of Warrants (Xi) (a)							
Shareholding , as a % assuming full conversion of convertible securities (as a percentage of diluted share capital) (XI)= (VII)+(X) As a % of (A+B+C2)	0.15	0	1.67	0.69	0.02	0.03	0.23
Number of Locked	in shares (XII)	1					
No. (a)							
As a % of total Shares held (b)							
Number of equity shares held in dematerialized form (XIV)	170932	3231	1873794	750535	26500	0	2599
Reason for not prov	viding PAN						
Reason for not providing PAN							



			Any Other (specify)	
Searial No.	8	9	10	
Category	HUF	IEPF	IEPF	
Category / More than 1 percentage	Category	Category	More than 1 percentage of shareholding	
Name of the Shareholders (I)			INVESTOR EDUCATION AND PROTECTION FUND AUTHORITY	Click here to go
PAN (II)				Total
No. of the Shareholders (I)	1150	1	1	2281
No. of fully paid up equity shares held (IV)	944724	2807574	2807574	6939772
No. Of Partly paid- up equity shares held (V)				
No. Of shares underlying Depository Receipts (VI)				
Total nos. shares held (VII) = (IV)+ (V)+ (VI)	944724	2807574	2807574	6939772
Shareholding as a % of total no. of shares (calculated as per SCRR, 1957) (VIII) As a % of (A+B+C2)	0.83	2.46	2.46	6.08
Number of Voting	Rights held	in each clas	ss of securities (IX)	
Class eg: X	944724	2807574	2807574	6939772
Class eg:y				
Total	944724	2807574	2807574	6939772
Total as a % of Total Voting rights	0.83	2.46	2.46	6.08
No. Of Shares Underlying Outstanding convertible securities (X)				
No. of Shares				



Underlying Outstanding Warrants (Xi)				
No. Of Shares Underlying Outstanding convertible securities and No. Of Warrants (Xi) (a)				
Shareholding , as a % assuming full conversion of convertible securities (as a percentage of diluted share capital) (XI)= (VII)+(X) As a % of (A+B+C2)	0.83	2.46	2.46	6.08
Number of Locked	in shares (2	XII)	•	
No. (a)				
As a % of total Shares held (b)				
Number of equity shares held in dematerialized form (XIV)	944724	2807574	2807574	6837272
Reason for not prov	viding PAN			
Reason for not providing PAN			Textual Information(1)	



	Text Block	
Textual Information(1)	PAN EXEMPTED FOR IEPF CATEGORY	



						sigr	nifica	nt benef	icial owne	ers						
	Details of the SBO					Details of the registered owner				Details of holding/ exercise of right of the SBO in the reporting company, whether direct or indirect*:				Date of		
			Passport		NT			Passport			Whethe	r by virt	ue of:			creation / acquisition
Sr. No.	Name	PAN	No. in case of a foreign national	Nationality	Nationality (Applicable in case of Any other is selected)	Name	PAN	No. in case of a foreign national	Nationality	Nationality (Applicable in case of Any other is selected)	Shares	Voting rights	Rights on distributable dividend or any other distribution	Exercise of control	Exercise of significant influence	of significant beneficial interest
1	BAJRANG LAL KHERUKA			India		GUJARAT FUSION GLASS LLP			India		2.75	2.75	2.75	Yes	Yes	13-03-2020
2	KIRAN KHERUKA			India		GUJARAT FUSION GLASS LLP			India		2.75	2.75	2.75	Yes	Yes	13-03-2020
3	PRADEEP KUMAR KHERUKA			India		GUJARAT FUSION GLASS LLP			India		2.75	2.75	2.75	Yes	Yes	13-03-2020
4	REKHA KHERUKA			India		GUJARAT FUSION GLASS LLP			India		2.75	2.75	2.75	Yes	Yes	13-03-2020
5	PRADEEP KUMAR KHERUKA			India		BOROSIL HOLDINGS LLP			India		0.8	0.8	0.8	Yes	Yes	13-03-2020
6	REKHA KHERUKA			India		BOROSIL HOLDINGS LLP			India		0.8	0.8	0.8	Yes	Yes	13-03-2020
7	BAJRANG LAL KHERUKA			India		SPARTAN TRADE HOLDINGS LLP			India		1.01	1.01	1.01	Yes	Yes	13-03-2020
8	KIRAN KHERUKA			India		SPARTAN TRADE HOLDINGS LLP			India		1.01	1.01	1.01	Yes	Yes	13-03-2020
9	BAJRANG LAL KHERUKA			India		ASSOCIATED FABRICATORS LLP			India		0.21	0.21	0.21	Yes	Yes	13-03-2020
10	KIRAN KHERUKA			India		ASSOCIATED FABRICATORS LLP			India		0.21	0.21	0.21	Yes	Yes	13-03-2020

11	Bajrang Lal Kheruka		India	Sonargaon Properties LLP		India	0	0	0	Yes	Yes	03-12-2020
12	Kiran Kheruka		India	Sonargaon Properties LLP		India	0	0	0	Yes	Yes	03-12-2020
13	Pradeep Kumar Kheruka		India	Sonargaon Properties LLP		India	0	0	0	Yes	Yes	03-12-2020
14	Rekha Kheruka		India	Sonargaon Properties LLP		India	0	0	0	Yes	Yes	03-12-2020